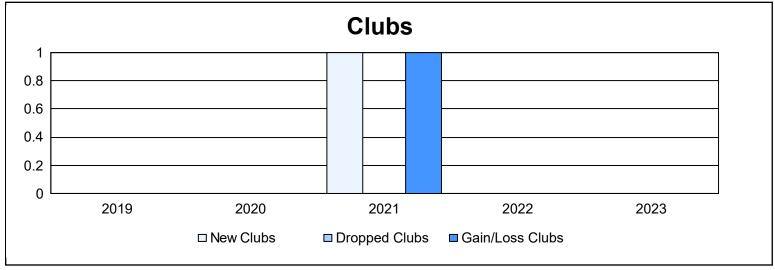
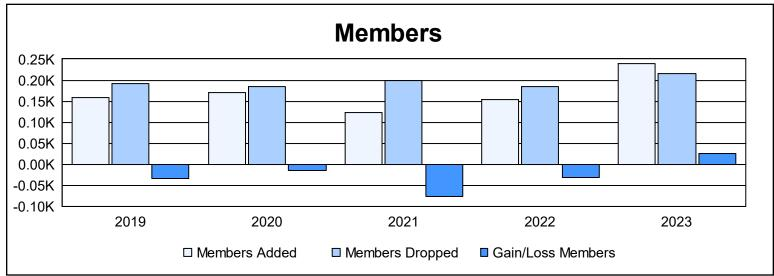
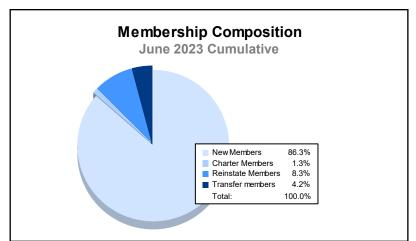
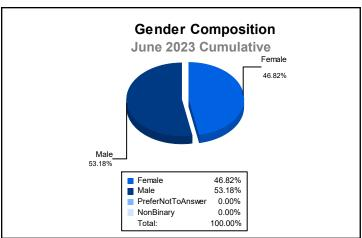
District 19 I As of June 2023 Cumulative

Year	New Clubs	Dropped Clubs	Gain/ Loss Clubs	New Members	Charter Members	Reinstate Members	Transfer Members	Total Member Added	Total Members Dropped	Gain/ Loss Members
2018-2019	0	0	0	145	1	10	3	159	192	-33
2019-2020	0	0	0	150	0	8	12	170	184	-14
2020-2021	1	0	1	82	17	16	9	124	200	-76
2021-2022	0	0	0	131	2	8	13	154	185	-31
2022-2023	0	0	0	207	3	20	10	240	215	25
Average	0	0	0	143	5	12	9	169	195	-26









MBR0065 Page 2 of 2 5/10/2024 0:29:38PM